

AGRANA
Online Annual
Report 2008 | 09
http://ir.agrana.com

# AGRANA Beteiligungs-AG RS Paris

UniCredit (17 Nov. 2009)













SUGAR. STARCH. FRUIT.

# AGRANA at a glance



#### **AGRANA** today – A well-balanced portfolio







#### Sugar

- Sugar is sold
  - to consumers via the food trade (20%) and
  - to manufacturers: e.g. soft drinks industry, confectionery industry, fermentation industry, other food and beverage industries (80%).

#### Starch

- AGRANA produces starch and special starch products.
- Starch is a complex carbohydrate which is insoluble in water. Starch is used in food processing e.g. as thickener and for technical purposes e.g. in the paper manufacturing process.
- Bioethanol is part of our starch business.

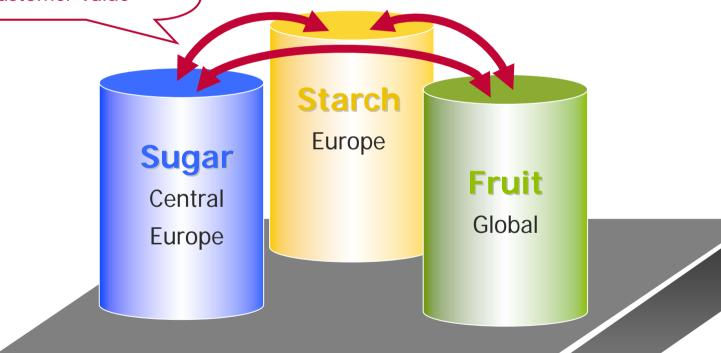
#### **Fruit**

- Fruit juice concentrates (20 % of segment revenue) customers are fruit juice and beverage bottlers and fillers.
- Fruit preparations (80 % of segment revenue) are special customized products for
  - the dairy industry,
  - the baked products industry,
  - the ice-cream industry.

# AGRANA – Strategy



- Balance of risks
- Know-how exchange
- Cost synergies
- Customer value



Refining of agricultural raw materials

# AGRANA – Market position and its main drivers





#### **Market position**

Leading producer in Central and Eastern Europe

#### Main drivers

- End of transition period within the EU sugar regime
- Healthy supply and demand situation within European sugar market



One of Europe's leading suppliers of specialty starches and isoglucose

- Full exploitation of installed capacities in starch, isoglucose and bioethanol
- Legal framework for mandatory bioethanol blending triggers market potential and long-term growth



FRUIT PREPARATION:
No. 1 worldwide

FRUIT JUICE
CONCENTRATE: Leading manufacturer of apple juice concentrate with production facilities in Europe and China

- Benefit of global demand for healthy food and up market products e.g. yoghurt drinks, wellness products, convenience food
- Usage of integrated platform to raise synergies in combined global sourcing and distribution

# **AGRANA – Production Sites**



Segment	2008 09	2002 03
Sugar	10	15
Starch	5	5
Fruit	37	-
TOTAL	52	20

#### Sugar

Bosnia-Herzegovina, Austria, Romania, Slovakia, Czech Republic, Hungary

#### Starch

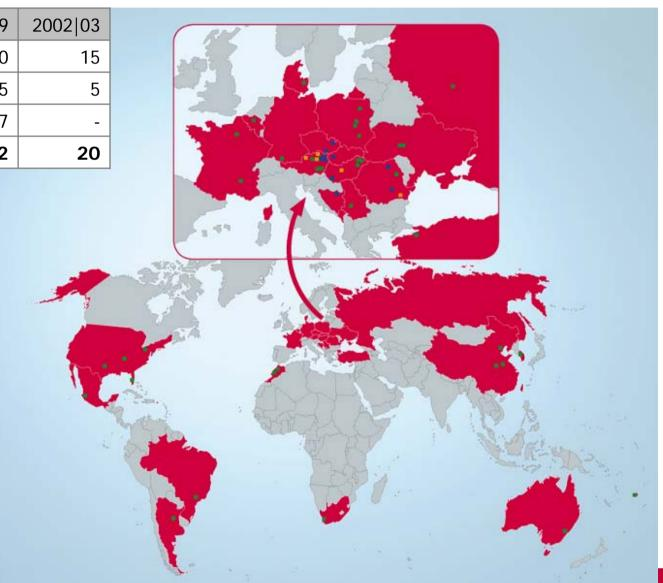
Austria, Romania, Hungary

#### Fruit - Europe

Belgium, Denmark, Germany, France, Austria, Poland, Romania, Russia, Serbia, Turkey, Hungary, Ukraine

#### Fruit - International

Argentina, Australia, Brazil, China, Fiji, Morocco, Mexico, South Africa, South Korea, USA

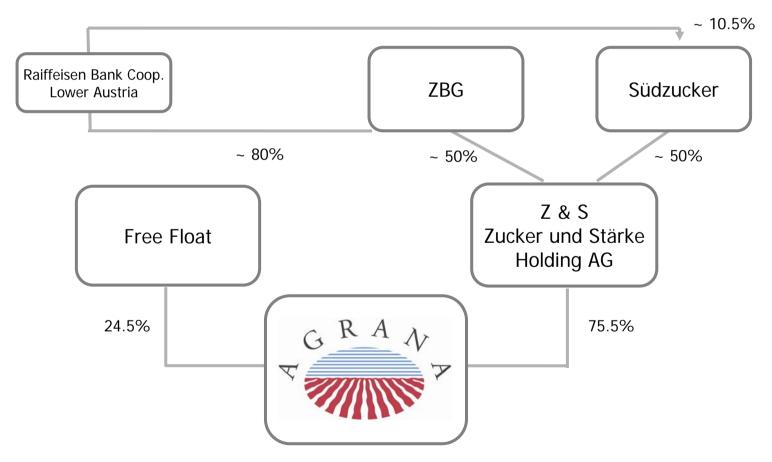


## AGRANA's Shareholder Structure



Shares outstanding: 14,202,040

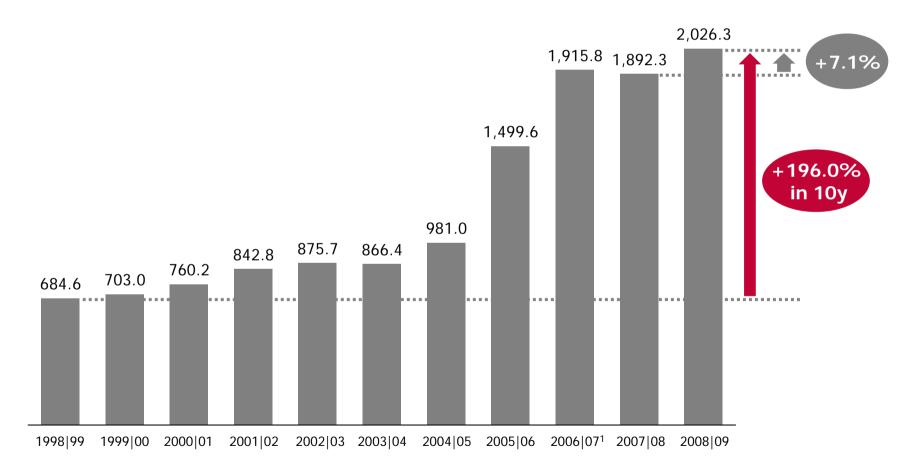
Market capitalisation (as of 12 Nov 2009): € 890.5 million



# Revenue 1998 | 99 to 2008 | 09



€m



# Key Financials - H1 2009 | 10



	H1 2009   10	H1 2008 09
Revenue €m	1,034.2	1,045.5
Operating profit/(loss) before exceptional items €m	43.9	(7.8)
Operating profit/(loss) after exceptional items €m	43.9	(10.1)
Net profit/(loss) for the period €m	34.8	(21.4)

# Financial Highlights - H1 2009 | 10



## Stable business performance:

- Revenue of € 1,034.2m almost at last year's level (€ 1,045.5 m)
- Operating profit after exceptional items rose to € 43.9m (H1 2008|09 € -10.1 m)
- Net profit increased to € 34.8m (H1 2008|09 € -21.4 m)
- Reduction of net financial debt by € 91.4 m to € 378.7m
- Improvement of equity ratio from 41.4% to 46.4%

# Key Drivers for H1 2009 10



#### SUGAR Segment

- Decreasing quota sugar prices due to the reform of the EU sugar regime
- Higher export sales of non-quota sugar

#### STARCH Segment

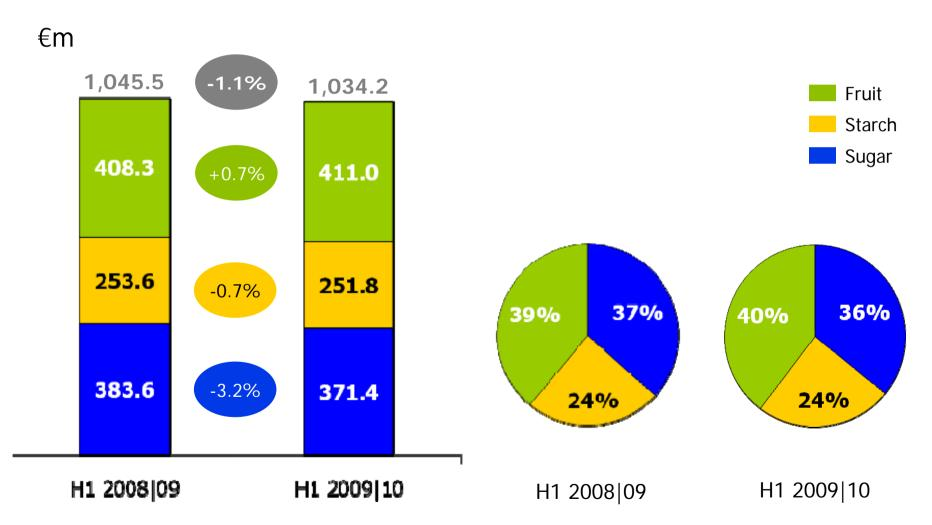
- Full utilization of all bioethanol capacities
- Drop in cereal prices

#### FRUIT Segment

- Stable fruit preparation sales
- Increased sales volumes were offset by low prices for apple juice concentrate

# AGRANA's Revenue by Segment H1 2009 | 10









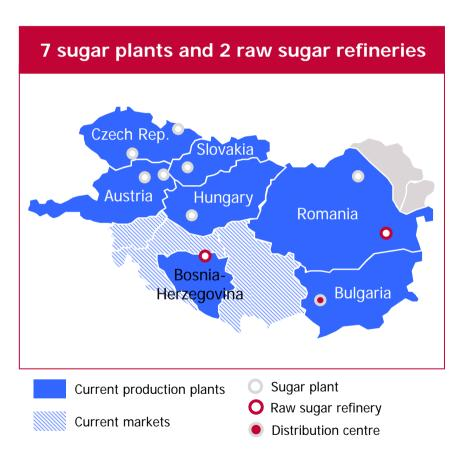
# SUGAR Segment Market Position



(´000 tons)	EU quota	AGRANA quota <sup>(1)</sup>	Market position
Austria	351	351	#1
Hungary	105	105	#1
Czech Republic	285	94	#2
Slovakia	112	44	#2
Romania	434	155 <sup>(2)</sup>	#1
EU 27	1,287	749	
Bosnia- Herzegovina		150 <sup>(3)</sup>	#1

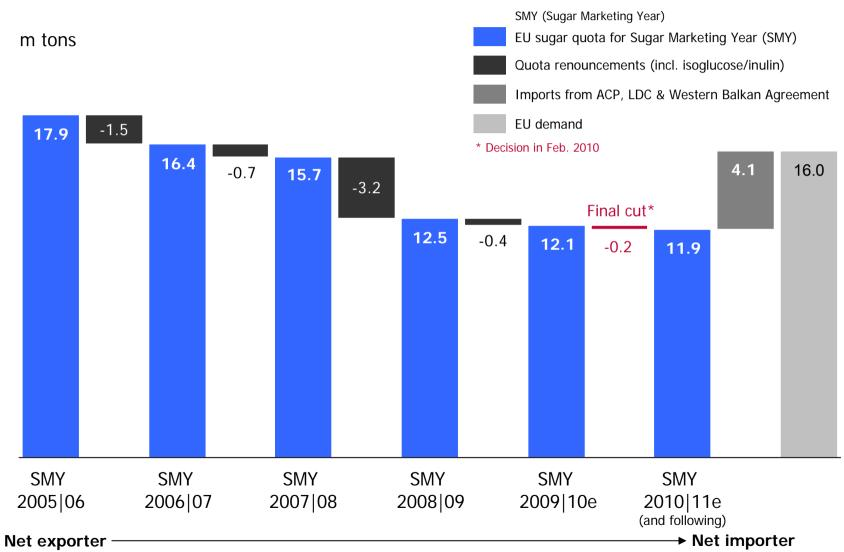
#### Details:

- (1) AGRANA quota for 2009 | 10 Sugar Marketing Year (SMY)
- (2) AGRANA quota in Romania for sugar beet (24,240 to) and refined raw sugar (130,668 to)
- (3) Capacity for refined raw sugar (50:50 joint venture)



# Reform Process of EU Sugar Regime

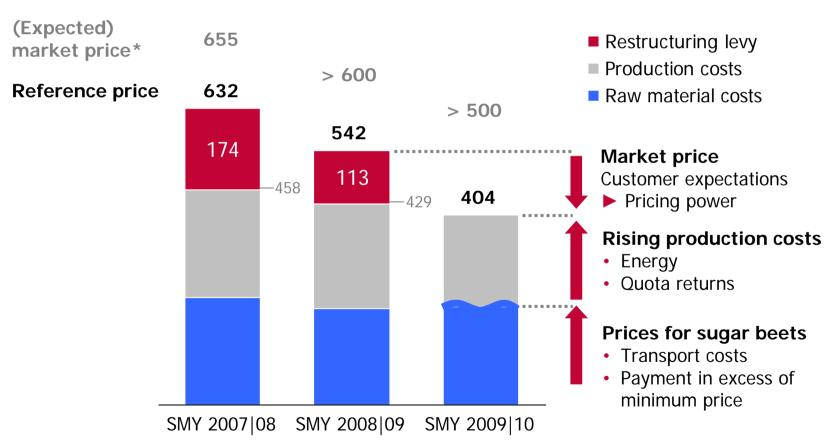




# **SUGAR Segment Key Indicators**



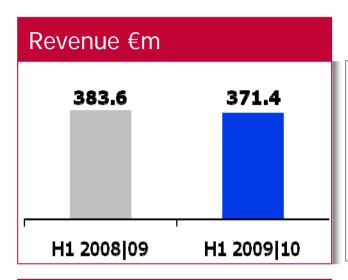
# **Implementation of EU Sugar Regime** €/ton



<sup>\*</sup> Ref. to quota sugar sales to industry (bulk) SMY (Sugar Marketing Year)

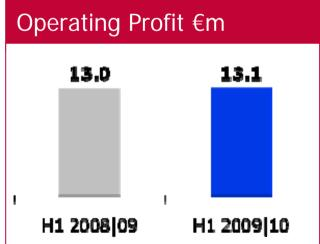
# SUGAR Segment Highlights H1 2009 | 10





#### Revenue € 371.4m

- Decrease of revenue by 3.2% due to lower quota sugar sales and decreasing sales prices
- Increased sales volume of non-quota sugar especially in exports
- Higher export prices



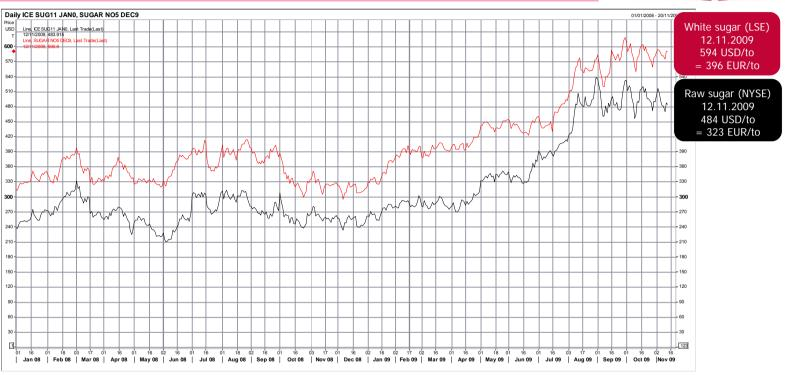
#### Operating Profit € 13.1m

- Lower restructuring fee resulting from EU sugar regime
- Lower energy costs
- Stable profit

# **Quotation for Raw Sugar & White Sugar**

January 1, 2008 - November 12, 2009





- Successful EU restructuring process leads EU into no.2 position as sugar importer behind Russia
- Additionally, India changed from an important export into an important import market in 2009|10
- On the one hand there is a global reduction in production to 155m tons, on the other hand demand is growing to 160m tons



Decline of global sugar inventory level to 71m tons or 44% of annual consumption leads to increase in world market prices

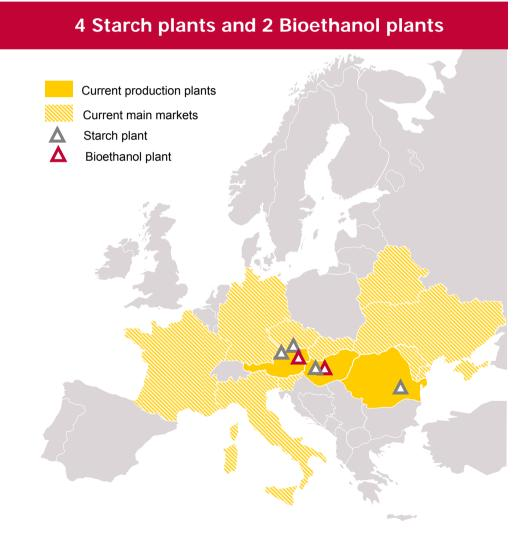




# STARCH Segment Market Position

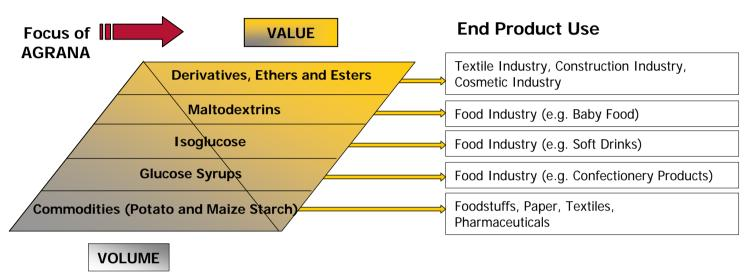


- Organic growth at existing plants (capacity expansion in Austria and Hungary)
- 80% increase in isoglucose production in Hungary as a result of the new EU Sugar Regime
- Sales:
  - o 50% domestic sales
  - 50% are exported to neighbouring and other countries



# STARCH Segment Specialisation strategy



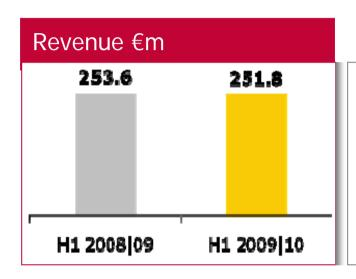


- Food:
  - o Growth in products from special raw materials (Market leadership)
  - Growth in starch derivates for fruit preparations
  - o Growth in "High Care"-starches

- Non-Food:
  - o Innovation- and Market leadership in
    - Special applications for construction industry
    - Adhesive (sack adhesive)
  - o Growth in cosmetics industry
  - o Growth in special applications for paper, textile and cardboard industry

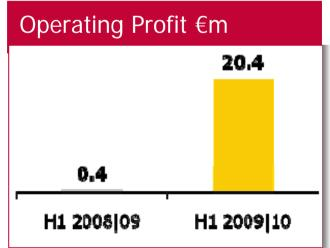
# STARCH Segment Highlights H1 2009 | 10 |





#### Revenue € 251.8m

- Bioethanol operations in Austria and Hungary on full capacity
- Volume growth in starch products for the food industry
- Lower sales volumes of non-food starches (paper and construction industry)



#### Operating profit improved to € 20.4m

- Margin improvement following decreasing energy and cereal costs
- Wheat/corn prices on significant lower level compared to peak season beginning of 2008

# Key Indicators for STARCH Segment



#### Starch

- Price development of agricultural commodities
- o Development of energy costs
- Focus on higher-margin products (specialisation strategy)
- Higher utilisation rate of new production capacity in Hungary

#### Bioethanol

- o Austria: Legal framework unchanged
  - Mandatory admixture by biofuels 5.75% from 1 October 2008
  - Political aim in Austria: 10% substitution from 2010
- o Ethanol quotation
  - no correlation with Petrol prices nor with grain prices, but with world market sugar prices

## Bioethanol

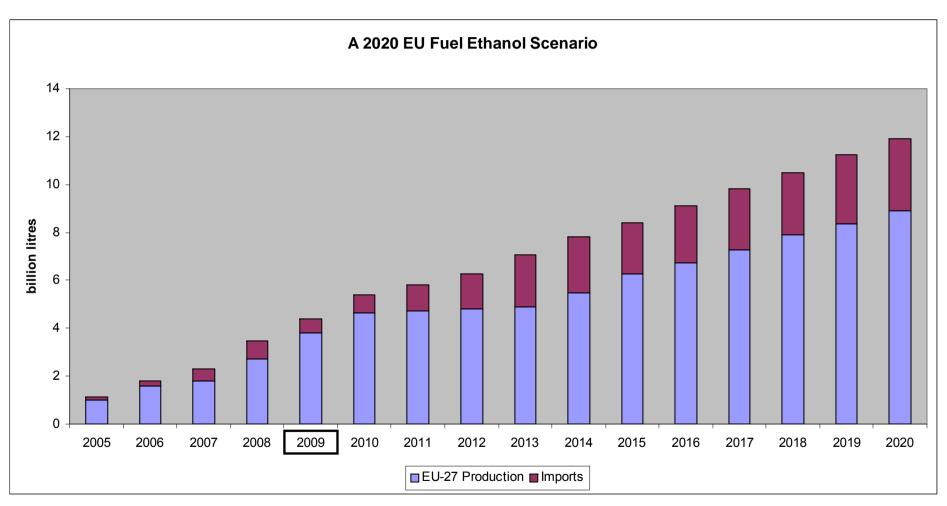




- Dec. 2008: EU Biofuels Directive to promote renewable energy
- Obligatory percentage of renewable energy of 10% in 2020 is maintained
- Joanneum Research confirms that AGRANA's plants in Austria and Hungary already comply with the EUgreenhouse gas emission standards for 2017 (min. 50% greenhouse gas savings)
- AGRANA is well positioned with an overall bioethanol capacity of about 400,000 m<sup>3</sup> in Austria and Hungary

# Development of ethanol demand until 2020





Source: F.O. Licht's World Ethanol and Biofuels Report, 25.09.2009

## **AGRANA Bioethanol Activities**



#### **PISCHELSDORF** (Austria)

Total investment 125 m€

Theoretical capacity up to 240,000 m<sup>3</sup> (= 190,000 tonnes)

Production start June 2008

Raw material base wheat, corn and sugar beet thick juice

By-product up to 190,000 tonnes of ActiProt





#### **HUNGRANA (Hungary)**

Investment volume ~ 100m€ (50% share held by AGRANA: ~ 50m€)

for grind increase from 1,500 to 3,000 tonnes/day

for isoglucose capacity increase due to quota increase

for bioethanol expansion

Theoretical capacity up to 187,000 m<sup>3</sup>

Conclusion of ex-

pansion programme July 2008

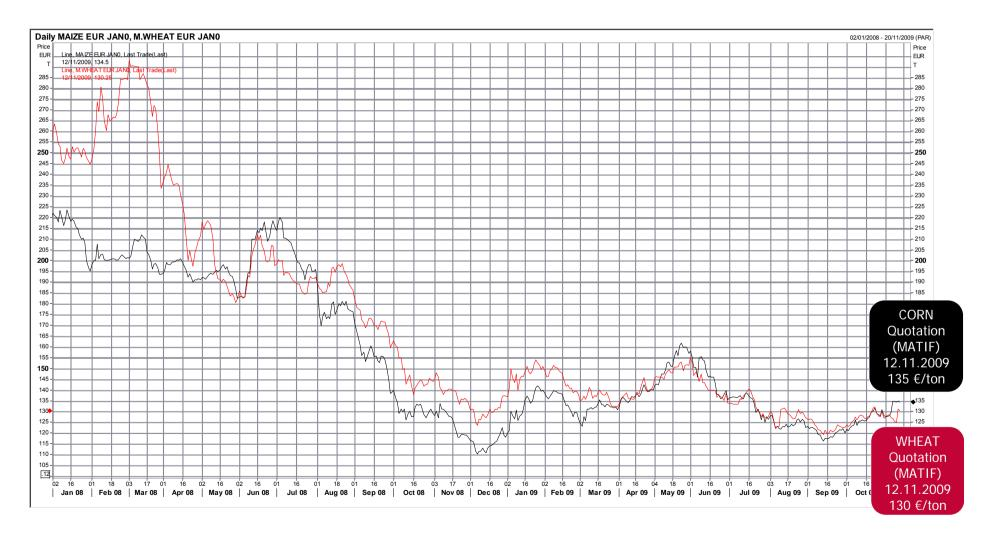
Raw material base corn



# Price Development of Cereals

January 1, 2008 - November 12, 2009

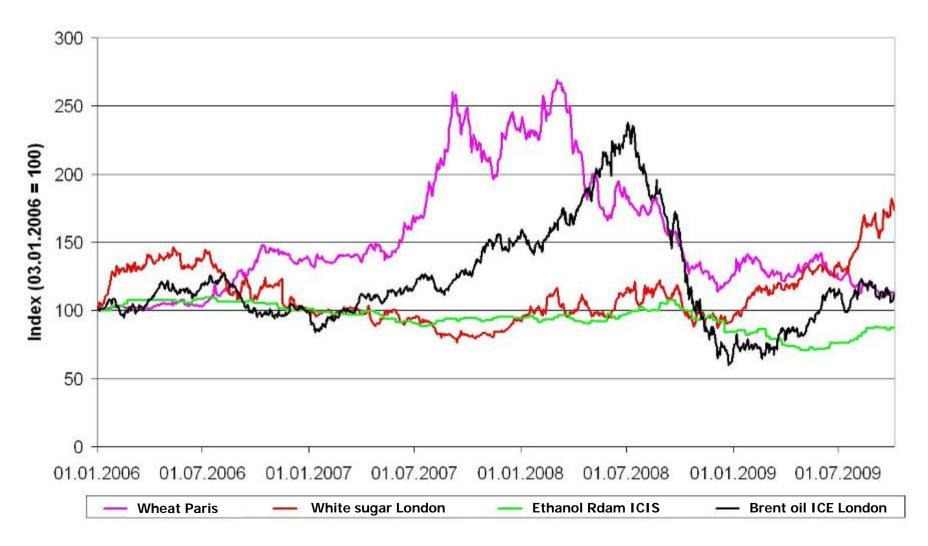




## **Price Correlation**

January 1, 2006 – September 30, 2009









# FRUIT Segment Market Position



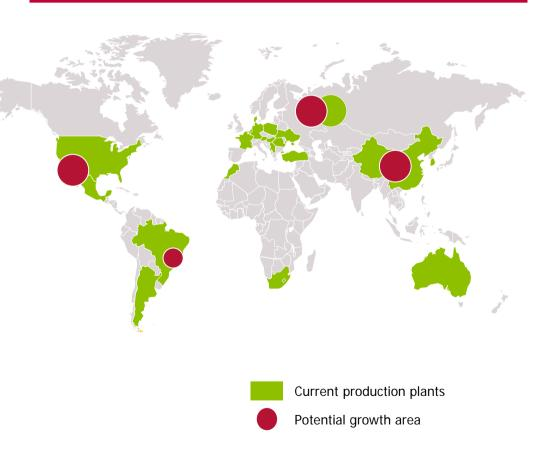
#### **Fruit Preparations**

- World market leader
- Extension of the existing market position
- Market entry in regions with growth potential where AGRANA customers already operate (yoghurt producers)

#### **Fruit Juice Concentrates**

- One of the world leading producers of apple juice concentrate
- Production facilities in Europe and China
- Increase in market share via distribution channel enhancement in the EU and Russia

# 25 fruit preparation plants and 12 fruit juice concentrate plants




# FRUIT Segment Business Model





#### **Fruit Preparations**

- Based on mostly frozen fruits
- Tailor-made customer products (several thousand recipes worldwide)
- Customers: dairy, bakery and ice cream industry
- Shelf life of the fruit preparation ~ 6 weeks -> necessity to produce regional

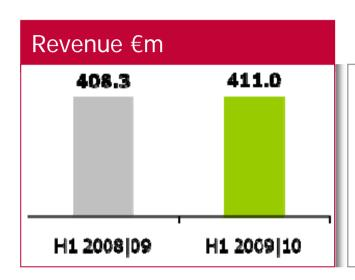


#### **Fruit Juice Concentrates**

- · Based on fresh fruits
- Production in the growing area of the fruits (water content and quality of the fruits don't allow far transports)
- Customers: bottling industry
- Shelf life of fruit juice concentrates ~ 2 years -> can be shipped around the world

# FRUIT Segment Highlights H1 2009 | 10





#### Revenue € 411.0m

- Stable sales of fruit preparations in Europe and USA
- Higher sales in Asia and Eastern Europe
- Increased juice sales volumes compensated for lower juice prices

# Operating Profit/(Loss) €m 10.5 H1 2008|09 H1 2009|10

#### Operating profit rose to € 10.5m

- Stable profits in fruit preparation
- Weak apple juice concentrate prices squeeze juice profits
- Measures implemented to improve profitability in the juice sector

# Key Indicators for FRUIT Segment




- Fruit Juice Concentrates
  - o Crop situation for apples in Europe and China influences market price for concentrates
  - Volume of Chinese Apple Juice Concentrate production is key
  - o Oligopolisation of Europe's big bottlers for fruit juices
  - o Customer expectations, price pressure, limitation of risk position
  - Utilisation of existing capacities
- Fruit preparations
  - Consumer habits/Price sensitivity influenced by global economic crisis
  - High prices for dairy products stifle demand
  - o Promising diversification to neighbouring markets like ice cream, bakery etc.
  - o Synergy potential in the reorganisation of the fruit business (worldwide sourcing; core supplier to global food players)

# Fruit Preparation Innovations



# Some examples of new developments from our Innovation Competence Center:

• <u>Magic Drops:</u> capsules, a few millimeters in size, in which functional, process-stable substances can be included e.g. vitamins, antioxidants or omega 3 fatty acids.



• Enrichment of fruit preparations with minerals and functional substances: e.g. with calcium and iron as well as functional additives such as antioxidants or vitamins

- <u>High Pressure Pasteurization (HPP):</u> as non-thermal anti-bacterial method. Gentle pasteurisation process at 6,000 bar pressure to maintain sensory characteristics of naturalness and freshness.
- <u>Chocolate fruities:</u> small chocolate pralines, filled with fruit puree or fruit preparation, for mixing into yogurt or ice cream.





# Financial Results H1 2009 | 10













SUGAR. STARCH. FRUIT.

# **Consolidated Income Statement**

(based on IFRS)



Key P&L figures €m	Q2 2009 10	Q2 2008 09	H1 2009 10	H1 2008 09
Revenue	528.0	550.4	1,034.2	1,045.5
Operating profit/(loss) before exceptional items	23.9	(25.9)	43.9	(7.8)
Exceptional items	0	0	0	(2.3)
Operating profit/(loss) after exceptional items	23.9	(25.9)	43.9	(10.1)
Net financial items	1.5	(3.9)	2.4	(8.0)
Profit/(loss) before tax	25.4	(29.8)	46.4	(18.1)
Income tax (expense)/credit	(7.3)	1.0	(11.6)	(3.2)
Profit/(loss) for the period	18.1	(28.8)	34.8	(21.4)

# **Consolidated Balance Sheet**



Key figures €m	31 August 2009	28 February 2009
Non-current assets	1,012.8	1,019.2
Current assets	825.3	977.0
Total equity	852.4	825.9
Non-current liabilities	435.1	346.2
Current liabilities	550.6	824.1
Balance sheet total	1,838.1	1,996.2
Equity ratio	46.4%	41.4%

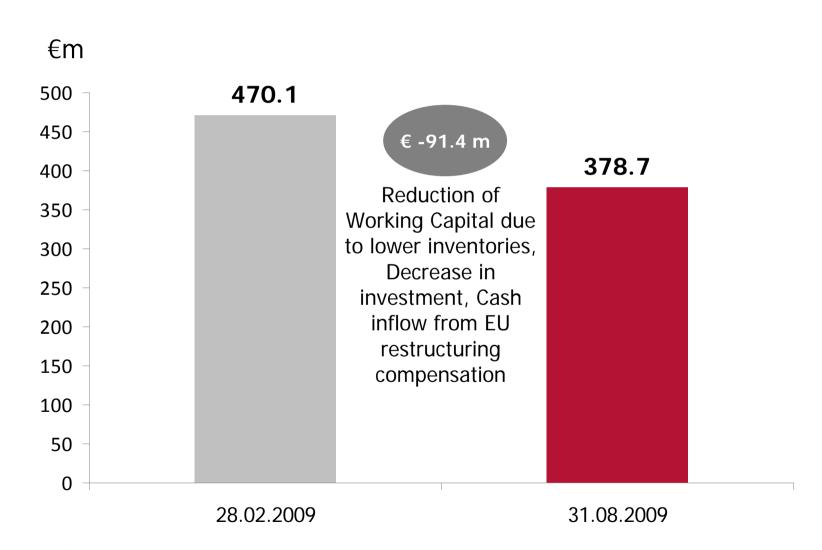
# Consolidated Cash Flow Statement



€m	H1 2009   10	H1 2008 09
Net cash from operating activities	122.5	1.6
Net cash (used in) investing activities	(9.9)	(30.8)
Net cash (used in)/from financing activities	(81.3)	4.5
Net increase/(decrease) in cash and cash equivalents	31.3	(24.7)

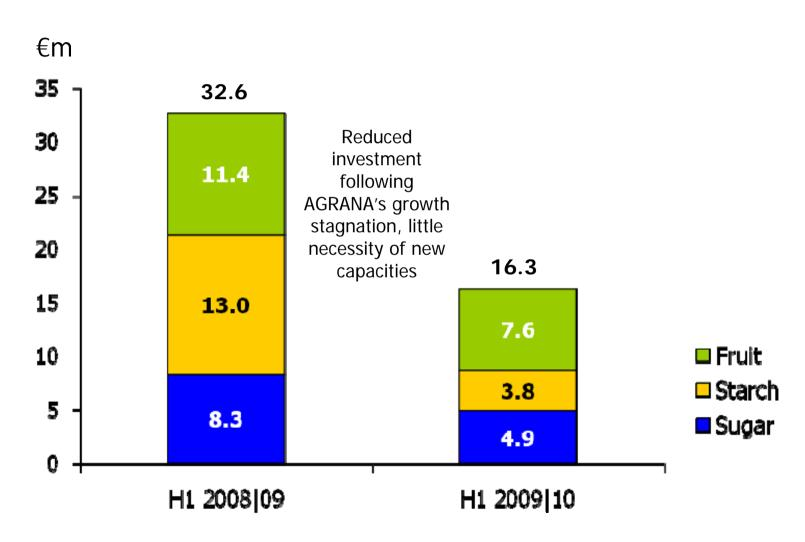
## Net Financial Debt





# **Total Investment**







# **OUTLOOK**













SUGAR. STARCH. FRUIT.

# Outlook AGRANA Group FY 2009 | 10









# Unchanged outlook for FY 2009 | 10:

- Group revenue on previous year level
- Significant recovery of operating profit
- Sugar and Starch markets to remain volatile
- Positive development of Bioethanol market
- Unsatisfactory juice concentrate prices due to overcapacities and low raw material prices

# Segment Outlook FY 2009 | 10



#### SUGAR Segment

- o Elimination of restructuring levies from the EU sugar regime for sugar marketing year 2009/10 (starting in Oct. 2009)
- Significantly lower quota sugar prices with the beginning of the sugar marketing year 2009/10
- Full quota sugar production
- Increase in out-of-quota sugar volumes due to good harvest expectation

#### STARCH Segment

- Full use of bioethanol capacities in Austria and Hungary
- o Grain prices on low level expected

#### FRUIT Segment

- Slight increase of revenue expected
- Low milk prices should support yoghurt sales

## Disclaimer



This presentation is being provided to you solely for your information and may not be reproduced or further distributed to any other person or published, in whole or in part, for any purpose. This presentation comprises the written materials/slides for a presentation concerning AGRANA Beteiligungs-AG ("Company") and its business.

This presentation does not constitute or form part of any offer or invitation to sell or issue, or any solicitation of any offer to purchase or subscribe for, any shares in the Company, nor shall it or any part of it form the basis of, or be relied on in connection with, any contract or investment decision.

This presentation includes forward-looking statements, i.e. statements that are not historical facts, including statements about the Company's beliefs and expectations and the Company's targets for future performance are forward-looking statements. These statements are based on current plans, estimates and projections, and therefore investors should not place undue reliance on them. Forward-looking statements speak only as of the date they are made, and the Company undertakes no obligation to update publicly any of them in light of new information or future events.

Although care has been taken to ensure that the facts stated in the presentation are accurate, and that the opinions expressed are fair and reasonable, the contents of this presentation have not been verified by the Company no representation or warranty, express or implied, is given by or on behalf of the Company any of its respective directors, or any other person as to the accuracy or completeness of the information or opinions contained in this presentation. Neither the Company nor any of its respective members, directors, officers or employees or any other person accepts any liability whatsoever for any loss howsoever arising from any use of this presentation or its contents or otherwise arising in connection therewith.